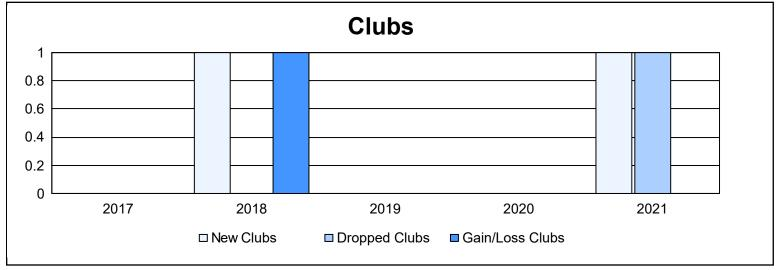
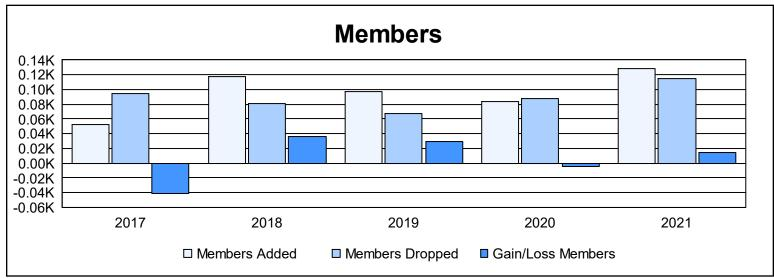
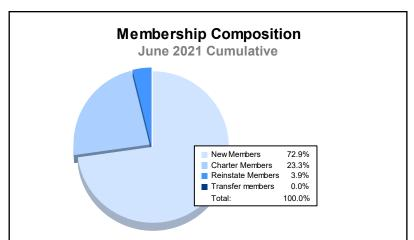
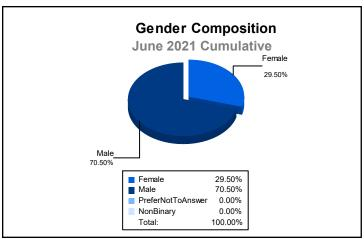
District 1 CN As of June 2021 Cumulative

Year	New Clubs	Dropped Clubs	Gain/ Loss Clubs	New Members	Charter Members	Reinstate Members	Transfer Members	Total Member Added	Total Members Dropped	Gain/ Loss Members
2016-2017	0	0	0	46	0	1	6	53	94	-41
2017-2018	1	0	1	74	37	4	2	117	81	36
2018-2019	0	0	0	96	0	1	0	97	68	29
2019-2020	0	0	0	68	0	5	10	83	88	-5
2020-2021	1	1	0	94	30	5	0	129	115	14
Average	0	0	0	76	13	3	4	96	89	7









MBR0065 Page 2 of 2 5/10/2022 2:53:58AM